Empowered by Innovation



# Detecting Contradiction in Text by Using Lexical Mismatch and Structural Similarity

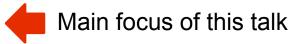
Daniel Andrade, Masaaki Tsuchida, Takashi Onishi, Kai Ishikawa

Knowledge Discovery Research Laboratories, NEC Corporation, Japan

- Clipped precision of single characters.
- Match of temporal expressions. Temporal expressions are normalized using normalizeNumexp.
- Tree edit distance considering free word-order of siblings in dependency trees.
   (リンゴを八百屋で買った。= 八百屋でリンゴを買った。)

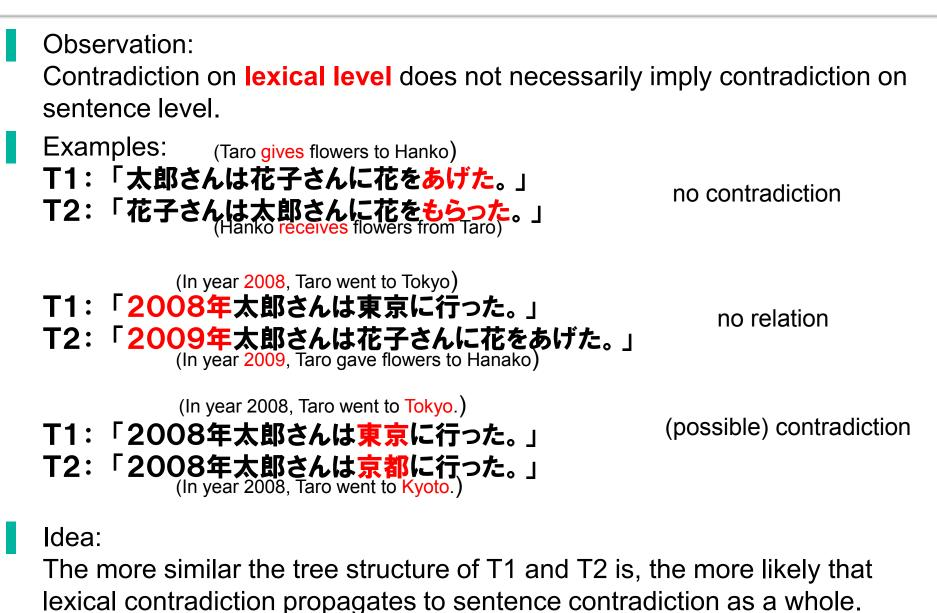
(buy apple at shop = buy at shop apple)

Degree of contradiction.





# Detecting contradiction – Main Idea



#### **Detecting contradiction – Processing Steps**

- 1. Split complex sentences into simple sentences that contain only one predicate each.
- Calculate the minimum cost alignment for each pair of simple sentences from T1 and T2.
   Alignment-Cost Matrix
- 3. Find minimum cost alignment using Alignment-Cost Matrix between each simple sentence in T1 and T2.
- 4. Calculate degree of lexical contradiction between each minimum aligned simple sentence.
- Calculate the degree of contradiction on sentence level between T1 and T2 using the alignment costs and degree of lexical contradiction from previous steps.



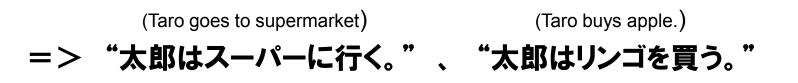
#### 1. Split complex sentence into simple sentences

1.1. Use SynCha to detect predicates and their arguments.

1.2 Split into simple sentence such that each simple sentence contains exactly one predicate and its arguments.

Example:

(Taro went to the supermarket and bought Apples) "太郎はスーパーに行って、リンゴを買った。"





# 2. Calculate alignment costs between simple sentences.

Calculate alignment cost for each pair of simple sentence from T1 and T2 using the following definition:

Words in T1 and T2	Alignment costs
same	0
Synonym, Antonym	low (e.g. 0.2)
Related (e.g. same parent in WordNet)	middle (e.g. 0.8)
otherwise	high (e.g. 1.0)

Example:

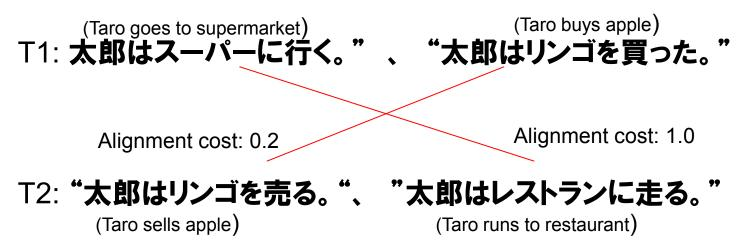
Simple Sentence from T1: "太郎はリンゴを買う。" (Taro buys apple) Simple Sentence from T2: "太郎はリンゴを売る。" (Taro sells apple)

「太郎は」 (Taro) ⇔ 「太郎は」 (Taro) alignment costs = 0.0 (same base form) 「リンゴを」(apple) ⇔ 「リンゴを」(apple) alignment costs = 0.0 (same base form) 「買う」(buy) ⇔「売る」(sell) alignment costs = 0.2 (can be antonyms) => Alignment cost between the two simples sentences = 0.2

#### 3. Find minimum cost-alignment of simple sentences

Using the alignment-cost matrix calculated from the previous step we find the best (minimum-cost) alignment between the simple sentences using the Hungarian Algorithm.

Example simple sentence from T1 and T2:

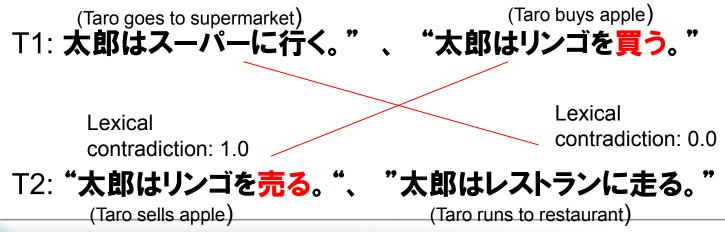


# 4. Calculate Lexical Contradiction

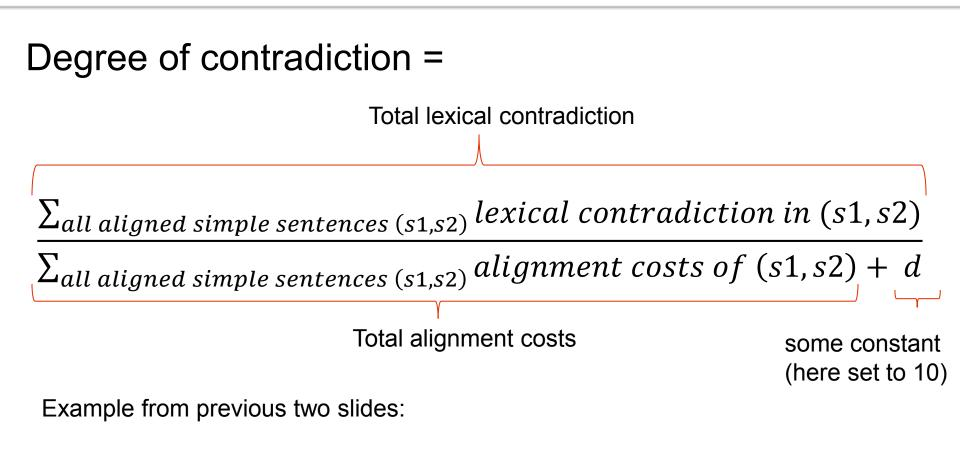
Calculate lexical contradiction between aligned simple sentence pair. Lexical contradiction definition:

Words in T1 and T2	Lexical Contradiction
Antonyms, different place names	high (e.g. 1.0)
Same head but different suffixes	middle (e.g. 0.5)
otherwise	0

Example simple sentence from T1 and T2:



#### 5. Calculate Degree of contradiction between T1 and T2



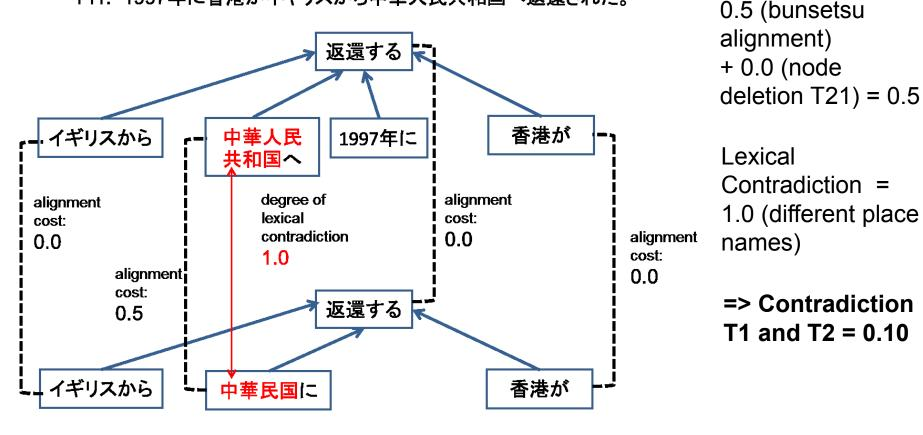
*degree of contradiction* = 
$$\frac{1.0 + 0.0}{0.8 + 1.0 + 10} = 0.085$$



#### Example from the training data – Low Alignment Cost and High Lexical Contradiction

<pair id="351" label="N">
<t1>1997 年に香港がイギリスから中華人民共和国へ返還された。</t1>
<t2>イギリスから中華民国に香港が返還された。</t2>

T11: 1997年に香港がイギリスから中華人民共和国へ返還された。



T21: イギリスから中華民国に香港が返還された。

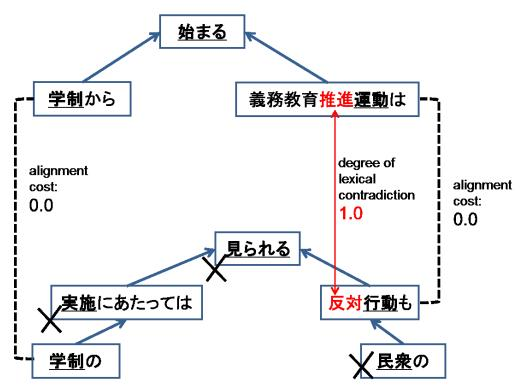
Alignment Costs =

#### Example from the training data – High Alignment Cost and High Lexical Contradiction

<pair id="9" label="Y">

<table line <table linter<table line <table line <table line <table line <ta

T15: 学制から始まった義務教育推進運動は、



T22: 学制の実施にあたっては民衆の反対運動もみられた。

Alignment Costs = 0.0 (bunsetsu alignment) + 3.0 (node deletion) = 3.0

Lexical Contradiction = 1.0 (antonyms)

=> Contradiction T1 and T2 = 0.08

Contradiction on sentence level is lower than before due to high alignment costs

# Experiments – Exam BC (formal run, official result)

Team	MacroF1	Acc.	Correct Answer Ratio	Y-F1	Y-Prec.	Y-Rec.	N-F1	N-Prec.	N-Rec.
BnO-JA-ExamBC-02	67.15	70.31	55.56	56.96	64.71	50.87	77.34	72.76	82.55
BnO-JA-ExamBC-03	66.97	68.75	57.41	59.30	59.65	58.96	74.64	74.37	74.91
KDR-JA-ExamBC-02	66.90	68.75	51.85	59.06	59.76	58.38	74.73	74.19	75.27
BnO-JA-ExamBC-01	66.86	69.87	57.41	56.87	63.57	51.45	76.84	72.73	81.45
KDR-JA-ExamBC-03	66.64	68.30	47.22	59.20	58.86	59.54	74.09	74.36	73.82
WSD-JA-ExamBC-01	64.90	67.86	52.78	54.72	60.00	50.29	75.09	71.62	78.91
WSD-JA-ExamBC-03	64.71	67.63	52.78	54.55	59.59	50.29	74.87	71.52	78.55
SKL-JA-ExamBC-02	64.04	65.63	49.07	56.50	55.25	57.80	71.59	72.66	70.55
WSD-JA-ExamBC-02	63.96	67.63	51.85	52.46	60.61	46.24	75.47	70.57	81.09
KDR-JA-ExamBC-01	63.31	64.51	49.07	56.68	53.61	60.12	69.94	72.83	67.27
SKL-JA-ExamBC-01	61.65	67.63	29.63	46.49	64.29	36.42	76.80	68.57	87.27
SKL-JA-ExamBC-03	60.47	63.17	42.59	50.15	52.53	47.98	70.80	68.97	72.73
KitAi-JA-ExamBC-01	59.84	63.17	36.11	48.28	52.74	44.51	71.40	68.21	74.91
KitAi-JA-ExamBC-03	59.05	61.38	45.37	49.27	50.00	48.55	68.83	68.21	69.45
JAIST-JA-ExamBC-02	59.04	63.39	41.67	45.70	53.49	39.88	72.39	67.40	78.18
IBM-JA-ExamBC-03	58.76	60.94	38.89	49.28	49.42	49.13	68.24	68.12	68.36
JAIST-JA-ExamBC-03	58.65	64.96	42.59	42.49	58.00	33.53	74.80	66.95	84.73
JAIST-JA-ExamBC-01	57.55	63.17	40.74	42.11	53.57	34.68	73.00	66.37	81.09
KitAi-JA-ExamBC-02	57.16	58.71	39.81	49.04	46.84	51.45	65.29	67.44	63.27
KYOTO-JA-ExamBC-02	56.82	62.05	43.52	41.78	51.26	35.26	71.85	65.96	78.91
NTTD-JA-ExamBC-02	55.57	55.58	34.26	54.88	45.15	69.94	56.26	71.11	46.55
IBM-JA-ExamBC-01	55.17	57.59	38.89	44.77	45.03	44.51	65.58	65.34	65.82
IBM-JA-ExamBC-02	55.17	57.59	38.89	44.77	45.03	44.51	65.58	65.34	65.82
NTTD-JA-ExamBC-03	53.12	54.02	34.26	46.63	42.25	52.02	59.61	64.68	55.27
NTTD-JA-ExamBC-01	52.02	58.93	31.48	33.81	44.76	27.17	70.23	63.27	78.91
JUNLP-JA-ExamBC-01	50.46	50.89	30.56	45.81	39.91	53.76	55.10	62.79	49.09
*TKDDI-JA-ExamBC-03	49.08	62.50	28.70	22.94	55.56	14.45	75.22	63.28	92.73
TKDDI-JA-ExamBC-01	48.62	62.28	26.85	22.12	54.55	13.87	75.11	63.12	92.73
TKDDI-JA-ExamBC-02	48.62	62.28	26.85	22.12	54.55	13.87	75.11	63.12	92.73
THK-JA-ExamBC-01	43.77	62.28	26.85	11.52	61.11	6.36	76.03	62.33	97.45
KYOTO-JA-ExamBC-03	38.57	61.38	21.30	1.14	50.00	0.58	76.01	61.43	99.64
KYOTO-JA-ExamBC-01	37.86	60.94	20.37	0.00	0.00	0.00	75.73	61.21	99.27
Baseline-JA-ExamBC-01	54.77	56.47	32.41	45.98	44.15	47.98	63.55	65.38	61.82

Table 15: Results on Exam BC subtask (JA).

Our system is 2<sup>nd</sup> best system of all participants, with only small margin (0.25 percent points) difference to best system, but large marge (2.0 percent points) to third best system.

#### Experiments – Exam BC Analysis

	CV Train	ning Data	Test Data		
Features	Accuracy	Macro-F1	Accuracy	Macro-F1	
BC (KDR-JA-ExamBC-02)	73.69	72.59	68.75	66.90	
BC - Contradiction	70.38	69.27	68.08	66.77	
BC - Tree-edit distance	72.93	71.32	68.75	66.50	
BC - Character Overlap	59.73	50.09	61.16	49.68	
BC - Temporal Expressions	71.94	70.81	67.63	65.83	

Contradiction feature is helpful for training data (+ 3.32 percent points) but only little contribution to test data performance ( + 0.13 percent points)



# Experiments – Search BC (formal run, unofficial result)

Team	MacroF1	Acc.	Correct Answer Ratio	Y-F1	Y-Prec.	Y-Rec.	N-F1	N-Prec.	N-Rec.
*KDR-JA-ExamSearch-02	58.12	64.51	32.41	41.76	57.00	32.95	74.48	66.67	84.36
*KDR-JA-ExamSearch-01	57.59	63.84	33.33	41.30	55.34	32.95	73.87	66.38	83.27
*KDR-JA-ExamSearch-03	57.39	63.17	34.26	41.70	53.64	34.10	73.08	66.27	81.45
NTTD-JA-ExamSearch-01	55.02	58.04	25.93	43.37	45.28	41.62	66.67	65.05	68.36
*BnO-JA-ExamSearch-02	54.77	56.47	31.48	45.98	44.15	47.98	63.55	65.38	61.82
*BnO-JA-ExamSearch-01	52.45	54.91	26.85	41.62	41.62	41.62	63.27	63.27	63.27
*BnO-JA-ExamSearch-03	51.78	51.79	31.48	51.57	42.12	66.47	52.00	66.86	42.55
NTTD-JA-ExamSearch-02	49.15	49.33	25.93	52.21	41.06	71.68	46.08	66.44	35.27
KYOTO-JA-ExamSearch-01	46.57	62.95	28.70	17.00	62.96	9.83	76.15	62.95	96.36
KYOTO-JA-ExamSearch-02	45.41	62.28	26.85	15.08	57.69	8.67	75.75	62.56	96.00

Table 16: Results on Exam Search subtask (JA).

Our system is best system of all participants in unofficial run, with large margin (3.01 percent points) to second best system.

System for Search BC uses same features as system for Exam BC plus additionally:

- Ratio of Named Entities between T2 and T1 (recognized with Cabocha).
- Tsubaki Search Engine score of T1 candidate.
- Word Overlap (clipped precision of morphemes)

Features are extracted from Top-1 and Top-2 search results (T1 candidates) from Text book and Wikipedia.

Using Top-1 and Top-2 Search Result from Text Book and Wikipedia							
	CV Train	ning Data	Test Data				
Features	Accuracy Macro-F1		Accuracy	Macro-F1			
BC	59.84	55.22	62.50	57.91			
BC - Contradiction	58.89	54.00	60.27	55.55			
BC + Tsubaki Score	61.03	56.97	61.61	56.46			
BC + Tsubaki Score + Word Overlap	60.60	55.12	60.94	55.31			
BC + Tsubaki Score + Word Overlap + Named Entity (KDR-JA-ExamSearch-02)	64.13	59.18	64.51	58.12			

Ablation test indicates that contradiction feature can greatly improve performance also on test data (+ 2.36 percent points for system that was submitted)

Main Idea:

The more similar the tree structure of T1 and T2 is, the more likely that lexical contradiction propagates to sentence contradiction as a whole.

**Contradiction = Lexical contradiction / Alignment Costs** *High contradiction if lexical contraction is high and alignment costs are low.* 

Experiments: Indicate that contradiction feature can be helpful (+ 2.36 percent points for Search Exam)

